

Contents

FEATURES & BENEFITS	5
BEDROOM FURNITURE RANGES	6-25
BEDROOM FURNITURE FOR DEMENTIA CARE ENVIRONMENTS	28-3
EXPRESS DELIVERY RANGES	34-3
BEDROOM FURNITURE ACCESSORIES	37-38
OVERBED & OVERCHAIR TABLES	39
HEADBOARDS	40-4
PROFILING BEDS	46-4
STANDARD BEDS	49
SOFT FURNISHINGS	50-5
GET IN TOUCH	54
FAQ	55





VERSATILE, STRONG, CLEAN LINES

The bedroom is a personal sanctuary – a space to call your own and to store or display your most treasured possessions. But ultimately it is a place for relaxation and sleep, so a calming and comforting ambience is key. Browse our bedroom collections for storage solutions, functional furniture and finishing touches to create rooms anyone would be proud to call their own.









FIND INSPIRATION AT WWW.BARONSFURNITURE.CO.UK



Features & Benefits

of our Ranges



Glued, dowelled and screwed



Optional locks



Quality fittings



Tested to BS 4875 Part 7 Level 4



Designed for contract



Metal sided drawer boxes



Feature vinyl moulded doors and drawer fronts



Tested to BS 4875 Part 8



Solid backs to all units



Soft rounded corners



Feature panelled doors and drawer fronts



25mm overhang



110° or 170° hinges available with soft closing option



Anti-microbial finishing lacquers melamine faced to aid easy clean and hygiene



Manufactured in the UK



Solid wood legs



Durable hanging rail



Large visual all metal handles

PLEASE NOTE: Specifications vary from range to range, please refer to our website for further information

Madison Range

Wood Shade Options:





Mountain Oak

Oyster Urban Oak





Truffle Oak

Lava Oak

Contrasting Door/ Drawer Options





Mussel

Cashmere



Madison range pictured in Mountain Oak with Cashmere fronts.



Madison Bedside 1 Drawer MADI-BDS-1DR H645 x W510 x D480mm



Madison Bedside Door and Drawer MADI-BDS-CU-DR H645 x W510 x D480mm



Madison Bedside 3 Drawer MADI-BDS-3DR H645 x W510 x D480mm



Madison 3 Drawer Chest Narrow MADI-CH-3-N H645 x W635 x D480mm



Madison 3 Drawer Chest Wide MADI-CH-3-W H645 x W750 x D560mm



Madison 4 Drawer Chest Narrow MADI-CH-4-N H820 x W635 x D480mm



Madison 4 Drawer Chest Wide MADI-CH-4-W H820 x W750 x D560mm



Madison 5 Drawer Chest Wide MADI-CH-5-W H995 x W750 x D560mm



MADI-DT-N

Madison Dressing Table MADI-ROB-S H760 x W1200 x D480mm



Madison Single Wardrobe H1820 x W510 x D560mm



Madison Double Wardrobe MADI-ROB-D H1820 x W820 x D560mm



Madison Gents Wardrobe MADI-ROB-G H1820 x W820 x D560mm



Madison Combination Wardrobe MADI-ROB-COM H1820 x W960 x D560mm



Madison Narrow Top Box MADI-TBX-30 H430 x W820 x D560mm

Madison Wide Top Box MADI-TBX-36 H430 x W960 x D560mm



Bedside Cabinets - optional lock on all ranges





Nevada Range

Wood Shade Options:





Mountain Oak

Oyster Urban Oak



Lava Oak

Contrasting Door/ Drawer Options:





Mussel

Cashmere



Nevada range pictured in Oyster Urban Oak



Nevada Bedside Door and Drawer NEV-BDS-D-DR H705 x W480 x D475mm



Nevada Bedside 3 Drawer NEV-BDS-3 H705 x W480 x D475mm



Nevada 3 Drawer Chest NEV-CH-3 H880 x W760 x D525mm



Nevada 4 Drawer Chest NEV-CH-4 H1030 x W760 x D525mm



Nevada Dressing Table NEV-DT H765 x W1200 x D525mm



Nevada Vanity Unit NEV-VAN H765 x W1200 x D525mm

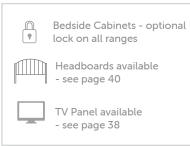


Nevada Single Wardrobe NEV-ROB-S H1825 x W720 x D605mm



Nevada Double Wardrobe NEV-ROB-D H1825 x W870 x D605mm







Dakota Range

Wood Shade Options:









Mountain Oak





Truffle Oak

Mussel





Cashmere

Stone Grey

${\bf Contrasting\,Door}/$ **Drawer Options:**







Mussel





Cashmere

Stone Grey

Dakota range pictured in Light Oak





Dakota Bedside 1 Door DAK-BDS-CU-SH H645 x W470 x D460mm



Dakota Bedside 1 Drawer DAK-BDS-1 H645 x W470 x D460mm



Dakota Bedside Door and Drawer DAK-BDS-CU-DR H645 x W470 x D460mm



Dakota Bedside 3 Drawer DAK-BDS-3 H645 x W470 x D460mm



Dakota 3 Drawer Chest DAK-CH-3-W H645 x W715 x D545mm



Dakota 4 Drawer Chest DAK-CH-4-W H820 x W715 x D545mm



Dakota 5 Drawer Chest DAK-CH-5-W H995 x W715 x D545mm



Dakota Dressing Table
DAK-DT-W
H760 x W1200 x D460mm



Dakota Dressing Table Full Drawers DAK-DT-W-FD H760 x W1200 x D460mm



Dakota Single Wardrobe DAK-ROB-S H1820 x W470 x D545mm



Dakota Double Wardrobe DAK-ROB-D H1820 x W780 x D545mm



Dakota Gents Wardrobe DAK-ROB-G H1820 x W780 x D545mm



Dakota Combination Wardrobe DAK-ROB-COM H1820 x W920 x D545mm



Dakota Narrow Top Box DAK-TBX-30 H430 x W780 x D545mm

Dakota Wide Top Box DAK-TBX-36 H430 x W920 x D545mm



Kingston Range

Wood Shade Options:





Mountain Oak



Mussel

Cashmere



Stone Grey

Contrasting Options: (Top Only or Door/Drawer)





Mountain Oak

Alby Blue





Mussel



Cashmere

Kingston range pictured in Alby Blue with Mountain Oak top.

Stone Grey





Kingston Bedside 1 Drawer KIN-BDS-1 H650 x W545 x D460mm



Kingston Bedside Door and Drawer KIN-BDS-CU-DR H650 x W545 x D460mm



Kingston Bedside 3 Drawer KIN-BDS-3 H650 x W545 x D460mm



Kingston 3 Drawer Chest KIN-CH-3-W H650 x W795 x D540mm



Kingston 4 Drawer Chest KIN-CH-4-W H825 x W795 x D540mm



Kingston Dressing Table KIN-DT-W H765 x W1270 x D460mm



Kingston Single Wardrobe KIN-ROB-S H1825 x W555 x D540mm



Kingston Double Wardrobe KIN-ROB-D H1825 x W865 x D540mm



Kingston range pictured in Stone Grey with Cashmere fronts.



Kingston Gents Wardrobe KIN-ROB-G H1825 x W865 x D540mm



Kingston Combination Wardrobe KIN-ROB-COM H1825 x W1005 x D540mm



Kingston Narrow Top Box KIN-TBX-30 H435 x W865 x D540mm

Kingston Wide Top Box KIN-TBX-36 H435 x W1005 x D540mm



Bedside Cabinets - optional lock on all ranges



Florida Range

Wood Shade Options:









Mountain Oak





Truffle Oak

Lava Oak

Contrasting Door/ **Drawer Options:**





Mussel

Cashmere



Florida range pictured in Mountain Oak with Cashmere fronts



Florida Bedside 1 Drawer FLO-BDS-1 H645 x W470 x D460mm



Florida Bedside Door and Drawer FLO-BDS-CU-DR H645 x W470 x D460mm

Florida 5 Drawer Chest

FLO-CH-5-W

-



Florida Bedside 3 Drawer FLO-BDS-3 H645 x W470 x D460mm

Florida Dressing Table



Florida 3 Drawer Chest FLO-CH-3-W H645 x W715 x D545mm



Florida Single Wardrobe FLO-ROB-S H1820 x W470 x D545mm



Florida 4 Drawer Chest FLO-CH-4-W H820 x W715 x D545mm



Florida Double Wardrobe Florida Gents Wardrobe FLO-ROB-D FLO-ROB-G H1820 x W780 x D545mm H1820 x W780 x D545mm



Florida Combination Wardrobe FLO-ROB-COM H1820 x W920 x D545mm



FLO-TBX-30 H430 x W780 x D545mm





Florida range pictured in Mountain Oak



Bedside Cabinets - optional lock on all ranges



Vegas Range

Wood Shade Options:









Mountain Oak





Truffle Oak

Lava Oak

Contrasting Door/ **Drawer Options:**





Mussel

Cashmere



Vegas range pictured in Lava Oak



Vegas Bedside 1 Drawer VEG-BDS-1 H645 x W470 x D460mm



Vegas Bedside Door and Drawer VEG-BDS-CU-DR H645 x W470 x D460mm



Vegas Bedside 3 Drawer VEG-BDS-3 H645 x W470 x D460mm



Vegas 3 Drawer Chest VEG-CH-3-W H645 x W720 x D545mm



Vegas Single Wardrobe VEG-ROB-S H1820 x W470 x D545mm



Vegas 4 Drawer Chest VEG-CH-4-W H820 x W720 x D545mm



Vegas 5 Drawer Chest VEG-CH-5-W H995 x W720 x D545mm



Vegas Dressing Table

H760 x W1200 x D460mm

VEG-DT-N

Vegas Combination Wardrobe VEG-ROB-COM H1820 x W920 x D545mm



Vegas Narrow Top Box VEG-TBX-30 H430 x W780 x D545mm





Vegas range pictured in Mussel with Lava Oak top.



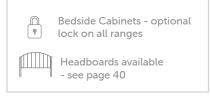
Vegas Double Wardrobe VEG-ROB-D H1820 x W780 x D545mm



Vegas Gents Wardrobe VEG-ROB-G H1820 x W780 x D545mm



Vegas Wide Top Box



Stratford Range

Wood Shade Options: (Full Unit)





Mountain Oak

Lava Oak





Mussel

Cashmere

Contrasting Options: (Top Only or Door/Drawer)





Mountain Oak



Lava Oak

Mussel

Cashmere



Stratford range pictured in Mussel with Mountain Oak Top.



Stratford Bedside 1 Drawer STR-BDS-1 H670 x W550 x D530mm



Stratford Bedside Door and Drawer STR-BDS-CU-DR H670 x W550 x D530mm



Stratford 3 Drawer Chest STR-CH-3-W H785 x W800 x D530mm



Stratford 4 Drawer Chest STR-CH-4-W H995 x W800 x D530mm



Stratford Single Wardrobe STR-ROB-S H1845 x W550 x D610mm



Stratford Double Wardrobe STR-ROB-D H1845 x W860 x D610mm



Stratford Dressing Table STR-DT-W H785 x W1320 x D505mm



Stratford Wide Double Wardrobe STR-ROB-D-W H1845 x W1000 x D610mm



Stratford Vanity Unit

H785 x W1320 x D505mm

STR-VAN

Stratford Gents Wardrobe STR-ROB-G H1845 x W860 x D610mm



Stratford Single Top Box STR-TBX-22 H435 x W550 x D610mm



Stratford Narrow Top Box STR-TBX-30 H435 x W860 x D610mm

Stratford Wide Top Box STR-TBX-36 H435 x W1000 x D610mm



Bedside Cabinets - optional lock on all ranges



Hilton Range

Wood Shade Options:





Sand Beech

Light Oak



Opera Walnut



Hilton range pictured in Sand Beech



Hilton Bedside Door and Drawer HIL-BDS-CU-DR H730 x W470 x D460mm



Hilton Bedside 3 Drawer HIL-BDS-3 H730 x W470 x D460mm



Hilton 3 Drawer Chest HIL-CH-3-W H730 x W720 x D460mm



Hilton 4 Drawer Chest HIL-CH-4-W H910 x W720 x D460mm



Hilton Single Wardrobe HIL-ROB-S

H1815 x W460 x D545mm



Hilton Narrow Top Box HIL-TBX-30 H415 x W780 x D545mm





- see page 40



Hilton 5 Drawer Chest

H1080 x W720 x D460mm

HIL-CH-5-W

Hilton Double Wardrobe HIL-ROB-D H1815 x W780 x D545mm



Hilton Narrow Dressing Table

HIL-DT-N

Hilton Gents Wardrobe HIL-ROB-G H1815 x W780 x D545mm



Hilton Wide Dressing Table

H730 x W1350 x D460mm

HIL-DT-W

Hilton Combination Wardrobe HIL-ROB-COM H1815 x W920 x D545mm



Hilton Wide Top Box HIL-TBX-36 H415 x W920 x D545mm



Buxton Range

Wood Shade Options:





Sand Beech

Light Oak



Opera Walnut



Buxton range pictured in Light Oak



Buxton Bedside 1 Drawer BUX-BDS-1 H645 x W470 x D460mm



Buxton Bedside Door and Drawer BUX-BDS-CU-DR H645 x W470 x D460mm



Buxton Bedside 3 Drawer BUX-BDS-3 H645 x W470 x D460mm



Buxton 3 Drawer Chest Narrow BUX-CH-3-N H645 x W605 x D460mm



BUX-CH-3-W H645 x W715 x D540mm



Buxton 4 Drawer Chest Narrow BUX-CH-4-N H820 x W605 x D460mm



Buxton 4 Drawer Chest Wide BUX-CH-4-W H820 x W715 x D540mm



Buxton 5 Drawer Chest Wide BUX-CH-5-W H995 x W715 x D540mm



BUXTON Dressing TableBUX-DT-N
H760 x W1200 x D460mm



Buxton Single Wardrobe BUX-ROB-S H1820 x W465 x D540mm



Buxton Double Wardrobe BUX-ROB-D H1820 x W780 x D540mm



Buxton Gents Wardrobe BUX-ROB-G H1820 x W780 x D540mm



Buxton Combination Wardrobe BUX-ROB-COM H1820 x W915 x D540mm



Buxton Narrow Top Box BUX-TBX-30 H430 x W780 x D540mm

Buxton Wide Top Box BUX-TBX-36 H430 x W915 x D540mm



Bedside Cabinets - optional lock on all ranges





Hudson Range

Wood Shade Options:





Sand Beech

Light Oak



Opera Walnut

Contrasting Door/ **Drawer Options:**





Mussel

Cashmere



Hudson range pictured in Opera Walnut with Mussel fronts



Hudson Bedside 1 Drawer HUD-BDS-1 H650 x W520 x D485mm



Hudson Bedside Door and Drawer HUD-BDS-CU-DR H650 x W520 x D485mm



Hudson Bedside 3 Drawer HUD-BDS-3 H650 x W520 x D485mm



Hudson 3 Drawer Chest HUD-CH-3-W H650 x W770 x D570mm



Hudson 3 Drawer Chest - High HUD-CH-3-W-H H765 x W770 x D485mm



Hudson 4 Drawer Chest HUD-CH-4-W H825 x W770 x D570mm



Hudson 5 Drawer Chest HUD-CH-5-W H1000 x W770 x D570mm



Hudson Dressing Table HUD-DT-W H765 x W1210 x D485mm



Hudson Dressing Table - Full Drawers HUD-DT-W-FD H765 x W1210 x D485mm



Hudson Vanity Unit HUD-VAN H765 x W1210 x D485mm



Hudson Single Wardrobe HUD-ROB-S H1825 x W520 x D570mm



Hudson Double Wardrobe HUD-ROB-D H1825 x W830 x D570mm



Hudson Gents Wardrobe HUD-ROB-G H1825 x W830 x D570mm



Hudson Combination Wardrobe HUD-ROB-COM H1825 x W970 x D570mm



Hudson Narrow Top Box HUD-TBX-30 H435 x W830 x D570mm

Hudson Wide Top Box HUD-TBX-36 H435 x W970 x D570mm



Bedside Cabinets - optional lock on all ranges



Furniture for Challenging Behaviour Environments





Barons has provided high quality challenging behaviour furniture for many years. These safe and robust products are specifically designed for therapeutic environments where residents' health issues make their safety and comfort a concern.

All of Barons' challenging behaviour furniture has been carefully crafted and tested to reduce the likelihood of residents injuring either themselves or staff.

Furniture for Challenging Behaviour

- Open fronted units
- Glued & dowelled
- Quality fittings
- 25mm MFC carcass including solid backs
- Tops are 25mm mdf with soft rounded corners and smooth profiled edges
- Anti-tamper security fixings
- Melamine faced to aid easy clean and hygiene
- Optional coloured back boards which aid searching and adds personality

Contact the Barons team on 01253 741940 to request a copy of our brochure showcasing the full range of products available to challenging environments, or visit our website www.baronsfurniture.co.uk to view online.



Furniture for Dementia Care Environments







Barons' exquisite dementia-friendly furniture and soft furnishing ranges are the outcome of almost half a century of industry experience, technical expertise, and comprehensive research. We know that good dementia design takes into consideration space and the importance of creating environments which will foster feelings of comfort and safety, creating a calm ambience to enhance the lives of those who struggle with dementia.

We can help you carefully select furnishings designed to address the needs of your residents and those of your individual facility. Our dementia-friendly furniture and soft furnishing ranges have been developed to create safe and stylish interiors, whilst incorporating many features designed to help residents feel secure and content, reducing feelings of confusion and the level of assistance required from staff, which in turn leads to an increase in dignity and independence. Of course, it goes without saying that our furniture is designed to withstand the rigours of everyday use in what can be a very demanding environment.

Features of our dementia-friendly furniture include:

- Soft rounded corners for safety
- Open sections of wardrobes to show next day's clothes
- Perspex viewing panels in wardrobes so contents are visible
- Scooped out drawer fronts to assist viewing contents and reduce confusion
- Large easy grip handles
- Range of wood shades to provide contrast between walls and floors
- Memory boxes to promote reminiscence and make residents feel at home
- Fantastic range of dementia-friendly upholstery and soft furnishing fabrics

Vermont Range

Wood Shade Options:





Mountain Oak



Alby Blue





Cashmere

Stone Grey

Contrasting Options: (Top Only or Door/Drawer)





Mountain Oak





Mussel





Alby Blue



Cashmere

Stone Grey

Vermont range pictured in Alby Blue with Mussel fronts





Vermont Bedside Door and Drawer VERM-BDS-CU-DR H749 x W550 x D505mm



Vermont Bedside 3 Drawer VERM-BDS-3 H749 x W550 x D505mm



Vermont 3 Drawer Chest VERM-CH-3-W H863 x W800 x D505mm



Vermont 4 Drawer Chest VERM-CH-4-W H1076 x W800 x D505mm



Vermont Single Wardrobe VERM-ROB-S H1845 x W860 x D585mm



Vermont Gents Wardrobe VERM-ROB-G H1845 x W860 x D585mm



 Vermont 5 Drawer Chest
 Vermont 5 Drawer Chest

 VERM-CH-5-W
 VERM

 H1289 x W800 x D505mm
 H863





Vermont Narrow Top Box VERM-TBX-30 H435 x W860 x D585mm





Vermont range pictured in Stone Grey with Mountain Oak top.



Bedside Cabinets - optional lock on all ranges





Orleans Range

Wood Shade Options:













Truffle Oak





Opera Walnut

Lava Oak

Contrasting Door/ Drawer Options:





Mussel

Cashmere

Orleans range pictured in Mountain Oak with Mussel fronts





Orleans Bedside 1 Drawer ORL-BDS-1-LR H650 x W470 x D460 mm



Orleans Bedside Door and Drawer ORL-BDS-CU-DR-LR H650 x W470 x D460 mm



Orleans Bedside 3 Drawer ORL-BDS-3-LR H650 x W470 x D460 mm



Orleans 3 Drawer Chest ORL-CH-3-W-LR H650 x W720 x D545 mm



Orleans 4 Drawer Chest ORL-CH-4-W-LR H825 x W720 x D545 mm



Orleans 5 Drawer Chest ORL-CH-5-W-LR H1000 x W720 x D545 mm



Orleans Narrow Dressing Table ORL-DT-N-LR H765 x W1200 x D460 mm

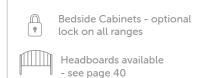


Orleans Double Wardrobe ORL-ROB-D-LR H1825 x W780 x D545 mm



Orleans Gents Wardrobe ORL-ROB-G-LR H1825 x W780 x D545 mm







Evoke Range

Wood Shade Options:





Sand Beech

Light Oak



Opera Walnut

Contrasting Door/ **Drawer Options:**



White



Evoke range pictured in Light Oak with White fronts







Evoke Bedside Door and Drawer EVO-BDS-CU-DR H715 x W470 x D460mm

Evoke 3 Drawer Chest Narrow EVO-CH-3-N H715 x W605 x D460mm

Evoke 3 Drawer Chest Wide EVO-CH-3-W H715 x W715 x D540mm

Evoke 4 Drawer Chest Narrow EVO-CH-4-N H890 x W605 x D460mm

H1820 x W780 x D540mm







EVO-ROB-S

H1820 x W620 x D540

Evoke Single Wardrobe Evoke Double Wardrobe EVO-ROB-D

Evoke 4 Drawer Chest Wide EVO-CH-4-W H890 x W715 x D540mm

Evoke Wide Double Wardrobe

H1820 x W920 x D540mm

EVO-ROB-D-W





Evoke Dressing Table

H830 x W1200 x D460mm

EVO-DT-N

Evoke Gents Wardrobe with 2 Perspex Panels EVO-ROB-G-VIS H1820 x W780 x D540mm



Dementia Friendly Bedside Cabinets - optional lock on all ranges

Evoke Double Wardrobe with 2 Perspex Panels EVO-ROB-D-VIS H1820 x W780 x D540mm









Express Delivery Ranges

Selected Barons furniture ranges are now available with express delivery! This means you can have your Barons furniture exactly when you need it. With Barons, it's never been quicker to furnish your building.

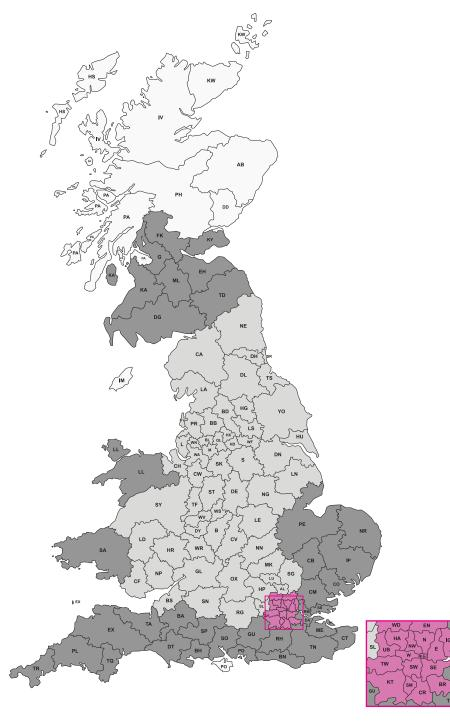
Pressed for time? The lead time for selected products within each of these ranges is only 10 working days. Additional non-express products can also be ordered for delivery at a later date.

If you have any questions about our Express Ranges, please call 01253 741940 and speak with a member of our team. Alternatively browse our website for further information.

POSTCODE MAP KEY

Price Zone 1 Price Zone 3 Price Zone 2 Price Zone 4





Madison Express Range

MADI-EXP



Madison Bedside 3 Drawer H645 x W510 x D480mm



Madison 4 Drawer Chest Wide H820 x W750 x D560mm



Madison Double Wardrobe H1820 x W820 x D560mm

Hilton Express Range

HIL-EXP



Hilton Bedside 3 Drawer H730 x W470 x D460mm



Hilton 3 Drawer Chest H730 x W720 x D460mm



Hilton Double Wardrobe H1815 x W780 x D545mm

Buxton Express Range

BUX-EXP



Buxton Bedside Door and Drawer H645 x W470 x D460mm



Buxton 4 Drawer Chest Wide H820 x W715 x D540mm



Buxton Double Wardrobe H1820 x W780 x D540mm



Locks on Bedside Cabinets as standard







Bedroom Furniture Accessories

We can provide a wide range of furniture accessories to complete the look and functionality of your bedrooms.

The collection shows our range of finishing touches, to add that little extra something to your rooms. As with all our furniture, these items are built with durability and good hygiene practice in mind. You just might find that extra detail that makes all the difference to your design scheme.

Call us for more information 01253 741940.

FIND INSPIRATION AT WWW.BARONSFURNITURE.CO.UK

Accessories







Wall Mounted Curved Bookcase WAL-BKC-CUR H600 x W600 x D270mm



TV Panel for Wide Chest TV-BAC-CH H920 x W695 x D65mm



Wall Mounted Bookcase WAL-BKC H600 x W600 x D260mm



TV Panel for Dressing Table TV-BAC-DT H920 x W1180 x D65mm



Wall Mirror WAL-MIR H600 x W600 x D20mm



Wall Boxes WAL-BOX H400 x W600 x D250mm



Dressing Table Mirror MIR-DT H440 x W800 x D140mm



Memory Box MEM-BX H380 x W290 x D95mm



Locker WAL-LOC-S H420 x W330 x D245mm



Tall Wall Mirror WAL-MIR-TAL H1300 x W400 x D20mm



Internal Housing Unit with Grey Medicine Cabinet HOU-UNIT-MED H410 x W345 x D340mm Medicine Cabinet: H300 x W300 x D300mm

Overbed & Overchair Tables



Lipped Overbed TableOBD-LIP
H600-915 x W610x D460mm



Toronto Tilting Overbed Table OBD-TOR-TIL H760-1150 x W890x D440mm



Lipped Overbed Table with Locking CastorsOBD-LIP-CAS
H675-1000 x W610x D410mm



Round Overchair Table
OBD-ROU-LAM
H500-790 x Dia 600mm





Wooden Headboards

Wood Shade Options: Available on all wooden headboards.



Sand Beech



Light Oak



Mountain Oak



Truffle Oak



Opera Walnut



Lava Oak



Cashmere



Mussel



Croxlev Headboard

Single - HB-CRO-S - H515 x W915mm **3/4 -** HB-CRO-3/4 - H515 x W1230mm Double - HB-CRO-D - H515 x W1380mm



Hilton Headboard

Single - HIL-HB-S - H515 x W915mm **3/4 -** HIL-HB-3/4 - H515 x W1230mm Double - HIL-HB-D - H515 x W1380mm



Regent Headboard

Single - HB-REG-S - H515 x W915mm **3/4 -** HB-REG-3/4 - H515 x W1230mm Double - HB-REG-D - H515 x W1380mm



Single - HB-HOL-S - H515 x W915mm **3/4 -** HB-HOL-3/4 - H515 x W1230mm Double - HB-HOL-D - H515 x W1380mm



Hounslow Headboard

Single - HB-HOU-S - H515 x W915mm **3/4 -** HB-HOU-3/4 - H515 x W1230mm Double - HB-HOU-D - H515 x W1380mm



Kilburn Headboard

Single - HB-KIL-S - H515 x W915mm **3/4 -** HB-KIL-3/4 - H515 x W1230mm Double - HB-KIL-D - H515 x W1380mm

SUPPLY ONLY: with wooden struts to fit to bed base.


Standard Headboards



Jubilee Headboard Single - HB-JUB-S - H600 x W930mm **3/4 -** HB-JUB-3/4 - H600 x W1220mm Double - HB-JUB-D - H600 x W1350mm



Victoria Headboard Single - HB-VIC-S - H600 x W930mm **3/4 -** HB-VIC-3/4 - H600 x W1220mm Double - HB-VIC-D - H600 x W1350mm



Brixton Headboard Single - HB-BRI-S - H600 x W930mm **3/4 -** HB-BRI-3/4 - H600 x W1220mm Double - HB-BRI-D - H600 x W1350mm



Putney Headboard Single - HB-PUT-S - H600 x W930mm **3/4 -** HB-PUT-3/4 - H600 x W1220mm Double - HB-PUT-D - H600 x W1350mm



Leicester Headboard Single - HB-LEI-S - H600 x W930mm **3/4 -** HB-LEI-3/4 - H600 x W1220mm Double - HB-LEI-D - H600 x W1350mm



Euston Headboard Single - HB-EUS-S - H600 x W930mm **3/4 -** HB-EUS-3/4 - H600 x W1220mm Double - HB-EUS-D - H600 x W1350mm

Premium Headboards

Our premium headboards will add a touch of class to your residents' bedrooms and are perfect for any sized bed. Each headboard is built with strength, stability, and the highest quality in mind.



Finsbury Headboard

Single - HB-FIN-S - H920 x W930mm **3/4 -** HB-FIN-3/4 - H920 x W1220mm Double - HB-FIN-D - H920 x W1350mm



Paddington Headboard

Single - HB-PAD-S - H920 x W930mm **3/4 -** HB-PAD-3/4 - H920 x W1220mm Double - HB-PAD-D - H920 x W1350mm

SUPPLY ONLY: with wooden struts to fit to bed base.



Kensington Headboard

Single - HB-KEN-S - H920 x W930mm **3/4 -** HB-KEN-3/4 - H920 x W1220mm Double - HB-KEN-D - H920 x W1350mm



Waterloo Headboard

Single - HB-WAT-S - H920 x W930mm **3/4 -** HB-WAT-3/4 - H920 x W1220mm Double - HB-WAT-D - H920 x W1350mm



Piccadilly Headboard

Single - HB-PIC-S - H920 x W930mm **3/4 -** HB-PIC-3/4 - H920 x W1220mm Double - HB-PIC-D - H920 x W1350mm



Hatton Headboard

Single - HB-HAT-S - H920 x W930mm **3/4 -** HB-HAT-3/4 - H920 x W1220mm Double - HB-HAT-D - H920 x W1350mm

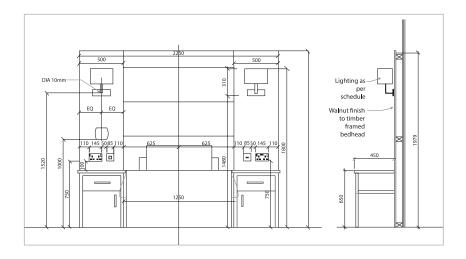
Bespoke Bedrooms & Headboards

To make the very best use of space in your bedrooms, why not consider our bespoke bedroom service? For certain projects, our experienced team can design a tailored room scheme to encompass all your requirements, which could be just what you need to maximise the functionality or usability of your bedrooms.

We'll take account of all your requirements, from how it looks, to how the room is to be used, making sure none of your space goes to waste!

We can also design and manufacture bespoke items including headboards and even room dividers, enabling you to make larger spaces more usable and comfortable. As each item is made to order, there are no restrictions on size, style, colour, or finish.

- We work with you, advising you on how best to meet your room requirements
- Each room design is completely bespoke
- We visit the site and do a full survey to ensure a perfect fit, both aesthestically and practically
- We work precisely to your approved drawings









Beds

COMFORTABLE, FUNCTIONAL & SAFE

A bed is the most personal of spaces and our range of beds is designed to bring absolute comfort to the user. Manufactured with mobility issues and other health conditions in mind, our beds have all the practical features and functionality needed to ensure a comfortable rest, no matter how long a person needs to spend in the bed. With a focus on safety and hygiene, as well as offering personalised styling with a range of attractive headboards, our bed range makes sleep a dream.

FIND INSPIRATION AT WWW.BARONSFURNITURE.CO.UK

Newbury Profiling Beds

Electronically operated, our exclusive range of profiling beds offers both resident and carer ease of movement and comfort. The profiling platform has an adjustable knee break, head section, and the entire bed frame is height adjustable. Safety and durability are key aspects of our design ethos - each bed has something different to offer.

Key Features

- Low voltage power supply (no mains voltage on the bed chassis to reduce the risk of electric shock)
- Electric backrest and knee break with mechanical lower leg support
- Locking handset
- Integral 115mm side rails included as standard excluding the low profiling bed which is optional (will take up to 8 inch mattress)
- Inbuilt emergency battery back up
- Quick release actuators
- Replaceable PCB
- Replaceable actuator pistons
- Easy to install
- Newbury range available in Light Oak as standard. (other wood shades are available on request)



Newbury Standard Profiling Bed **NEW-PRO-STD** Adjustable Height 365-795mm W1020 x L2130mm



Newbury Low Profiling Bed NEW-PRO-LOW Adjustable Height 220-650mm W1020 x L2130mm



Newbury Community Profiling Bed NEW-COM Adjustable Height 385-815mm W1320 x L2130mm



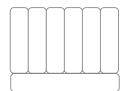
Profiling Bed Mattresses Variety of profiling bed mattresses available - Please call the office for more information.

Leyton Profiling Beds

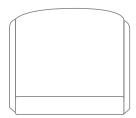
Key Features

- Lockable high-end handset
- Variable height
- Electric backrest and knee break with mechanical lower leg support
- Auto regression
- In-built extension (optional)
- Split side rails (optional)
- Low footboard on request
- Wraparound head and foot boards
- 4 braked castors
- Available in 8 colours

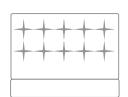
Headboard Options



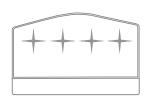
Fluted



Winged



Buttoned



D-Shaped



Leyton Low Profiling Bed LEY-PRO-LOW Adjustable Height H230-630mm W2150 x D1020mm



Leyton Comfort Upholstered Bed LEY-PRO-COM Adjustable Height H390 - 800mm W2060 x D1110 mm

'image displays an upholstered D-end headboard, plain footboard and side skirts.

PLEASE NOTE: Contact our sales team for more information on our profiling beds and available options



Leyton Standard Profiling Bed LEY-PRO-STD Adjustable Height H400-800mm W2150 x D1020mm



Leyton Premium Upholstered Bed LEY-PRO-PREM Adjustable Height H310 - 810mm W2060 x D1070 mm

'image displays an upholstered buttoned headboard, plain footboard and optional split side rails.'

We'll Bring Barons to You

Barons Display Van

Barons' unique display van service enables us to bring some of our carefully crafted furniture to your door, to help you decide which products would work best in your interior spaces.


Carefully crafted furniture brought to your door:

- Encourages resident engagement
- Nationwide service
- Ideal for coffee mornings
- Takes the guesswork out of furniture and soft furnishing selection
- Expert advice on hand
- Flexible working to meet your own requirements

Or why not visit our showroom?

Get in touch with our sales team to book your visit





Standard Beds

Select the ideal divan base for your requirements. Legs offer under-bed space to allow for the use of hoists and drawer options provide added hidden storage.

Other bed sizes available on request.



Sandringham Drawer Divan

Single - BED-SAN-DRW-S - H560 x W900 x L1980mm **4ft -** BED-SAN-DRW-3/4 – H560 x W1200 x L1980mm **Double -** BED-SAN-DRW-D - H560 x W1350 x L1980mm * Available without drawers



Single - BED-WPF-DPB-S - H560 x W900 x L1980mm 4ft - BED-WPF-DPB-4 - H560 x W1200 x L1980mm Double - BED-WPF-DPB-D - H560 x W1 350 x L1980mm



Single - BED-WPF-STD-S - H560 x W900 x L1980mm 4ft - BED-WPF-STD-4 - H560 x W1200 x L1980mm Double - BED-WPF-STD-D - H560 x W1350 x L1980mm



Drawer Divan Single - BED-WPF-DRW-S - H560 x W900 x L1980mm 4ft - BED-WPF-DRW-4 - H560 x W1200 x L1980mm **Double -** BED-WPF-DRW-D - H560 x W1350 x L1980mm

Fabric Options

We offer a selection of practical Fire Retardant fabrics on our bed bases and mattresses to assist with hygiene, cleaning, and usability.



Proban (Non-water-resistant fabric)



Waterproof (Water-resistant fabric)



Nautilus (Breathable water-resistant fabric)



Sandringham (Non-water-resistant fabric)

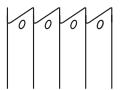
Soft Furnishings

Contact the sales office for our 'how to measure' guide.


Curtains

CURTAIN STYLE


Eyelet



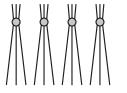
Pencil Pleat



Pinch Pleat

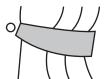


Pinch Pleat with Buttons

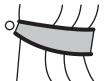


TIE BACK STYLES (IF REQUIRED)

Crescent Tie Back



Piped Tie Back

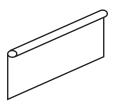




Blinds

BLIND STYLE

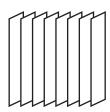
Roller Blind



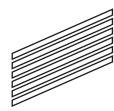
Roman Blind



Vertical Blind



Venetian Blind





Pelmets

PELMET STYLE


Flat Pelmet



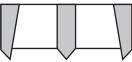
Crescent Pelmet



Stepped Pelmet



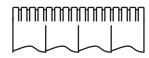
Bespoke Pelmets





VALANCE STYLE

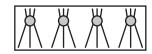
Pencil Pleat



Pinch Pleat



Pinch Pleat with Buttons



Swags and Tails






CUSHION STYLE

Square



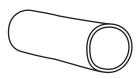
40 x 40cm / 45 x 45cm

Rectangular



30 x 45cm / 40 x 60cm

Bolster



45 x 20cm

Towels

A carded towel is noted for its durability and softness. Our towels are suitable for any enviroment due to their softness, durability, and exceptional value for money. Available in a range of classic colours.



AVAILABLE PRODUCTS

- Face Cloth 6 pack
- Hand Towel 6 pack

- Bath Towel 3 pack
- Bath Sheet 2 pack



*Other colours available, please contact Barons for more information.

Bedding

Our plain dyed FR Bedding is 100% polyester fire retardant and manufactured to the highest standards, providing softness and durability for all clientele. Fully certified up to BS7175 Source 7.



AVAILABLE PRODUCTS

- Pillow Case pair
- **Duvet Cover**
- Fitted Sheet

- Flat Sheet
- Double cream & white only
- Single various colours




*Other colours available, please contact Barons for more information.

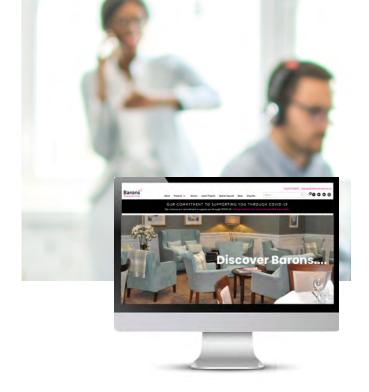
Complete Your Rooms

Barons' beautiful, yet functional furniture and soft furnishings, combined with careful use of texture and colour balance, will ensure you create inspirational living spaces which provide the perfect ambience to meet your residents' needs.













Get in Touch

Online: www.baronsfurniture.co.uk Email: sales@baronsfurniture.co.uk

Phone: 01253 741940

We are adding new product ranges to our website on a regular basis, so you can be sure to find furniture that will make your home both individual, and finished perfectly.

Request a Brochure **Pack For Our Full Range**

Get in touch today and request our latest product brochures; the perfect tool to help you with your redesign/renovation project.

With a whole host of product ranges and accessories, you are guaranteed to create the perfect lifestyle solution.

Complete Your Project

At Barons we offer a one-stop shop approach, so why stop at your bedroom furniture? We also have lounge, dining, and display furniture to tempt you.

Get in touch with Barons today, you will be certain to achieve the perfect room settings, by choosing from our vast range of individually tailored products.



HERE TO HELP

We're here to do all that we can to ensure you make the right furniture and soft furnishings choices and to make the process as simple as possible. Our friendly and experienced Sales Team are always on hand to offer expert advice and guidance to find products which best suit your needs.

SHOWROOM

Spoilt for choice? Why not visit our showroom in Lytham to experience the comfort and quality of our products first-hand. We'd also be happy to give you a tour of our manufacturing facility while you're here, so you can see the care that goes into making our furniture.

DISPLAY VANS

For your convenience, we have a fleet of display vans which can visit your premises with a selection of our furniture and fabric ranges. This free service helps you make the right choices with confidence.

DEMENTIA FRIENDLY

Following the University of Stirling guidelines on dementia design, we have produced innovative ranges of furniture specifically designed to assist clients who suffer with dementia and those who care for them.

PROJECT MANAGEMENT

For more complex projects we offer a complete project management service to take the strain away from you. Our project management service includes: initial consultation, planning, scheduling, dovetailing of delivery, final fit-out and installation – all expertly managed and tailored to your exact requirements.

COMMITTED TO QUALITY

Barons chair frames are manufactured from premium furniture grade beech and are sourced from sustainably managed forests. All joints are glued, screwed, and dowelled, or mortise and tenon for maximum strength. Our chair frames and bedroom furniture ranges are manufactured to comply with British Standards for Strength and Stability for contract use. We are an ISO 9001 accredited company and we apply the principles of LEAN manufacturing to ensure maximum efficiency and minimal waste.

ENVIRONMENTAL CONSIDERATIONS

We are committed to minimising the effect our business has on the environment and we take our responsibility very seriously. We are accredited to ISO 14001:2015, which recognises that we aim for continuous improvement in our environmental impact.

CUSTOMER CARE AND AFTER SALES

We take pride in the fact that much of our work comes from recommendations or returning customers and we believe this is down to the fact that we put you, the customer, right at the centre of our business. We are famous for our outstanding customer service. Our ISO 9001:2015 accreditation is evidence of our commitment to continuously improving quality in every area of our business.

ORDERING

You can place your order by email or phone, whichever is easiest for you. Once we receive your order, we'll send a detailed order confirmation with all the information you have supplied.

FINANCE

We know how helpful it can be to spread the cost of purchasing new furniture, so we are happy to offer the option of leasing to enable you to make the most of your budget.

SWATCH SAMPLE SERVICE

To get a real-life feel for how certain fabrics look up close, we can post out swatch samples, free of charge. Contact us to request your swatches.

DELIVERY

We understand that reliable delivery dates are very important for your business. Our transport department will get in touch with you to arrange a mutually acceptable delivery date, noting any special requirements.

Delivery Options Available:-

- i. Delivery to Reception as standard
- ii. Delivery with room placement and removal of packaging
- iii. Delivery with room placement, installation, and removal of packaging.

GET IN TOUCH

Whatever your requirements, get in touch now for a chat, some advice, or a quote. We're looking forward to hearing from you.



4 & 5 Lidun Park Industrial Estate, Boundary Road, Lytham FY8 5HU 01253 741940 sales@baronsfurniture.co.uk

baronsfurniture.co.uk

At Barons we continuously strive to improve and update our product ranges and, as a result, some designs and specifications may vary from time of print. All sizes are approximate and should be used as a general guide only. Images and wood shades are for illustration purposes only. Wood shade samples available on request | Registered Company No. 2571166

