




lyndon


Kato Designed by Lyndon




With its smoothly crafted timber structure in full focus, the Katō armchair brings natural tactility and a subtle design aesthetic whispering of timeless simplicity.







Named after Katô Shidzue, one of Japan's first female activists in the postwar period. Katō strived for economic independence, and began her mission to propagate birth control education in Japan.



The Japanese respect for timber, nature and craftsmanship has influenced the Katō collection through from initial concepts through to the final production model. With an increased emphasis on organic lines, natural colours, textures and carefully crafted spaces, the result is a more harmonious environment in which to sit. The Lyndon aesthetic thrives on natural wood textures, hand-crafted joinery and finishing, combined with outstanding upholstery.

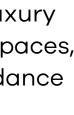




Perfectly proportioned and with every joint seamlessly finished, Katō's absence of hard edges gives it a soft and gentle aura, supplemented by skilfully upholstered back and seat sections whose lines subtly integrate with the show-wood frame.

From informal meeting areas to luxury hospitality or domestic-inspired spaces, Katō can be specified in an abundance of fabrics and colours, either as a statement piece, or a décor element to support a tranquil atmosphere of sophisticated comfort.









Flowing around the back of the chair in a horseshoe form, Katō's wide, elliptical arm rail invites the sitter to rest their hands upon it and in turn, feel the chair's natural wood grain texture flowing down the arm.







Patiently honed through an iterative design process, Katō celebrates Lyndon's woodworking creativity. With hints of Scandinavian, Japanese and mid-century modern inspiration, it exemplifies contemporary elegance with a timeless, organic quality.







Katō Lounge Collection

- Solid timber frame available in Oak American Black Walnut.
- Black painted frame as standard
- Sprung seat and back with fixed CMHR foam
- Top stitch detail
- Two Tone upholstery available
- Pull stitch detail on backrest






KAT/1/OAK		KAT/1/AB	KAT/1/ABW	
Height	755mm (29.75")	Height	755m	
	435mm (17") (Seat)		435m	
Width	750mm (29.5")	Width	750m	
	590mm (23.25") (Seat)		590m	
Depth.	810mm (32")	Depth.	810m	
	540mm (21.25") (Seat)		540m	
Weight.	15.8kg	Weight.	15.8kg	

5mm (29.75") 5mm (17") (Seat) 0mm (29.5") 0mm (23.25") (Seat) 0mm (32") 0mm (21.25") (Seat) 8kg



KAT/1/BLACK

Height	755mm (29.75")
	435mm (17") (Seat)
Width	750mm (29.5″)
	590mm (23.25") (Seat)
Depth.	810mm (32")
	540mm (21.25") (Seat)
Weight.	15.8kg



$boss \times lyndon$

Headquarters

UK

UK - London

Manchester

Germany - Frankfurt

USA - Chicago

UAE - Dubai